

Data as of

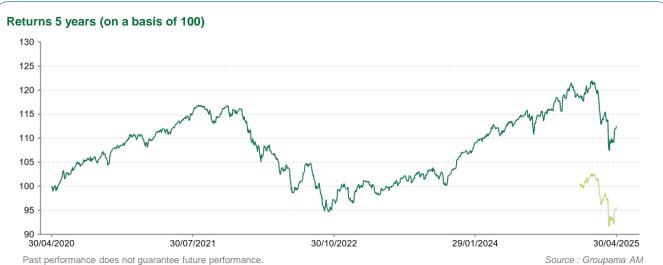
30/04/2025

GROUPAMA FUTURE FOR GENERATIONS BALANCED NC

Themes



50% MSCI WORLD CLÔTURE € (DIVIDENDES NETS RÉINVESTIS) 50% BLOOMBERG EURO AGGREGATE CORPORATE TR UNHEDGED EU



+ The management strategy was changed on 01/01/2025. Performance prior to that date reflects the previous strategy.

Net	cumulat	ive return	is in %
-----	---------	------------	---------

Net culturative returns in /	0									
	YTD	1	month	3 months	1 y	ear	3 years	5 years	1	0 years
Since	31/12/24	3	1/03/25	31/01/25	30/0	4/24	29/04/22	30/04/20	3	80/04/15
Fund	-5,02		-0,81	-6,59	1,	18	6,28	12,50		48,02
Benchmark	-4,42		-1,57	-6,10	-	-	-	-		-
Excess return	-0,59		0,76	-0,49		-	-	-		-
Net annual returns in %										
	2024	2023	2022	2021	2020	2019	2018	2017	2016	2015
Fund	10,38	11,21	-16,86	6,04	4,62	21,49	-0,97	10,74	3,13	14,07
Benchmark	-	-	-	-	-	-	-	-	-	-
Excess return	-	-	-	-	-	-	-	-	- Sourco : (-

Source : Groupama AM

	 •	•		
Risk analysis				
	1 year	3 years	5 years	10 years
Volatility	9,19%	8,06%	7,32%	10,93%
Benchmark volatility	7,20%	4,14%	3,20%	6,68%
Sharpe Ratio	-0,11	0,02	0,14	0,47

	Main risks related to the portfolio
	Equity risk
•	Foreign exchange risk
•	Credit risk
	Interest rate risk

Source : Groupama AM



Data as of

50% MSCI WORLD CLÔTURE € (DIVIDENDES NETS RÉINVESTIS)

50% BLOOMBERG EURO AGGREGATE CORPORATE TR

UNHEDGED EU

Luxembourg

liquidity)

Others

Information Technology

Consumer discretionary

Basic consumer goods

Communication Services

Health Care

Industrials

Financials

Utilities

Materials

Real Estate

Energy

1.7

5.7

Sector breakdown (in % of the part, excluding

10.8

11.2

8.9

6,6

8.0

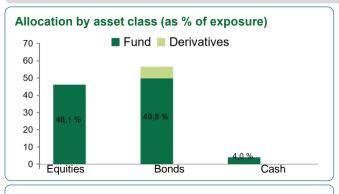
8,0

30/04/2025

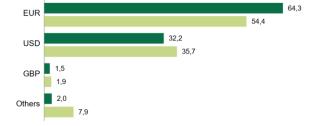
GROUPAMA FUTURE FOR GENERATIONS BALANCED NC

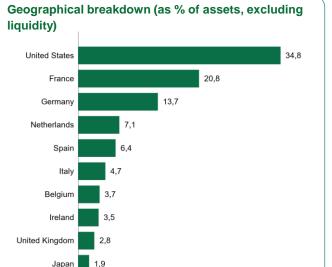
Portfolio structure

Themes



Currency breakdown (in % of the asset, excluding liquidity)





Equity Analysis

23,9

19,9


17,3

32.3

Source · Groupama Al



Geographical breakdown (in % of the part, excluding liquidity)



Breakdown by market capitalisation (as % of assets, excluding liquidity)

35

2,9

2,8 2,6

3,4

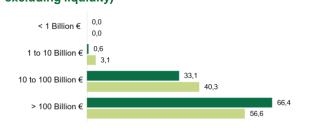
3.6

2.2

1.8



Top 5 holdings of the equity part





For more information on technical terms, please visit our website: www.groupama-am.com

Data as of

30/04/2025

Themes

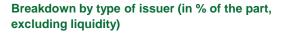
GROUPAMA FUTURE FOR GENERATIONS BALANCED NC

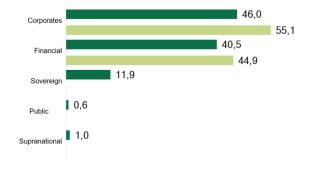
50

50% MSCI WORLD CLÔTURE € (DIVIDENDES NETS RÉINVESTIS) 50% BLOOMBERG EURO AGGREGATE CORPORATE TR UNHEDGED EU

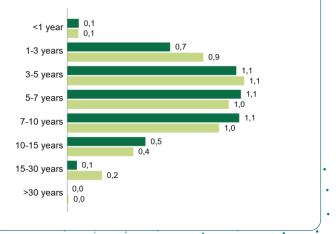
Fixed Income Analysis

Number of holdings	123	Credit derivatives (in %)	0,14%
Number of issuers 78		Yield to maturity	3,2%
Portfolio average rating	BBB	Modified duration	2.3
		Duration	2.3

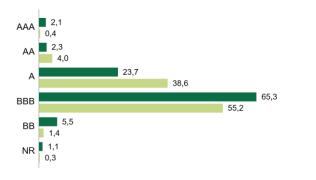




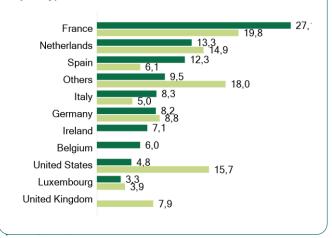
Modified duration breakdown by maturity (excluding liquidity)



Breakdown by rating (in % of the part, excluding liquidity)



Geographical breakdown (in % of the part, excluding liquidity)



Top 5 holdings of the bond part

	Maturity date	Country	Sector	% of the asset
LEGRAND SA - Groupe	28/02/2029	France	Capital goods	0,9%
NEXI SPA - Groupe	30/01/2026	Italy	Technology	0,9%
NOVO NORDISK FINANCE NL	21/02/2034	Denmark	Consumer non cyclical	0,9%
CELLNEX FINANCE CO SA	15/08/2026	Spain	Communications	0,9%
UNICREDIT SPA	15/11/2026	Italy	Banking	0,8%



Themes

30/04/2025

Investment team

Stéphanie FAIBIS

Juliette DE MONTETY

Stephan MAZEL

Alessandro ROGGERO

Fund manager's report

Source : Groupama AM

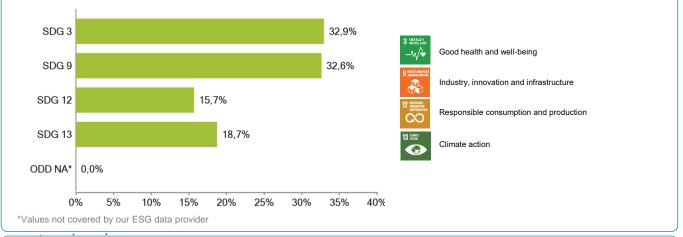


Themes

Data as of 30/04/2



For definitions of ESG performance indicators, please refer to the last page of the document.



Portfolio ESG score Score for E, S and G factors						
		Fund	Universe		Fund	Universe
ABCDE	Overall ESG score	72	54	Environment	64	53
ABCDE	Coverage rate	99%	100%	Social	69	50
				Governance	62	53

Levels A B C D E refer to the five equal portions (quintiles) into which the universe is divided, with A being the best score and E the worst.

		ESG rating
Sector	Weight	
Information Technology	1,68%	Α
Health Care	1,36%	Α
Information Technology	1,33%	Α
Financials	1,27%	Α
Information Technology	1,27%	Α
	Information Technology Health Care Information Technology Financials	Information Technology 1,68% Health Care 1,36% Information Technology 1,33% Financials 1,27%

For more information on technical terms, please visit our website: www.groupama-am.

Groupama

SSET MANAGEMENT

ESG performance indicators definition

Carbon intensity

Themes

The carbon intensity is the weighted average greenhouse gas (GHG) emissions per million euros of revenue. Scope 1, 2 and 3 emissions are taken into account.

Scope 1 and 2 correspond to emissions directly emitted by the company and those indirectly linked to its energy consumption. Scope 3 emissions are those emitted by the company's suppliers and those emitted during the use and end of life of the products it creates.

Source: MSCI, Groupama AM calculations.

Green Part

The green share is the percentage of a company's revenue devoted to economic activities that contribute positively to energy and ecological transition.

Source: Clarity AI, Groupama AM calculations

Implied temperature

Implied temperature is the difference between a company's projected carbon intensity trajectory and the reference trajectory of a climate scenario compatible with the Paris Agreements. Source: MSCI, Groupama AM calculations.

Net job creation

Average percentage of growth in number of employees over one year.

Source: Moody's ESG, Groupama AM calculations.

Training hours

Average number of training hours per employee per year. Source : Vigeo Eiris, Groupama AM calculations.

Independence of directors

Proportion of portfolio made up of companies in which independent directors form a majority on the Board of Directors or Supervisory Board.

Source: Moody's ESG, Groupama AM calculations.

Board Gender Diversity

Average ratio of female to male board members in investee companies, expressed as a percentage of all board members. Source: Clarity AI, Groupama AM calculations

For more information on technical terms, please visit our website: www.groupama-am.com

Data source

© 2025 Morningstar. All rights reserved. The information, data, analysis and opinions contained herein (1) include proprietary information of Morningstar, (2) may not be copied or redistributed, (3) do not constitute investment advice offered by Morningstar, (4) are provided for information purposes only and, as such, do not constitute an offer to buy or sell any security, and (5) are not guaranteed to be correct, complete or accurate. Morningstar shall not be liable for any business decisions, damages or other losses caused by or related to such information, intelligence, analyses or opinions or their use.

Historical modifications of the benchmark (10 years)

23/02/2010 - 29/11/2024 29/11/2024 - 01/01/2025 01/01/2025 $\mathsf{MSCI}\ \mathsf{Europe} \in \mathsf{closing}\ (\mathsf{net}\ \mathsf{dividend}\ \mathsf{reinvested})$

50% MSCI World Net Total Return euros (non couvert) et 50 % du Bloomberg Euro Aggregate Corporate 50% MSCI World clôture € (dividendes nets réinvestis) 50% Bloomberg Euro Aggregate Corporate TR Unhedged EU



Themes

Disclaimer

Groupama Asset Management disclaims any liability in the event of alteration, distortion or falsification of this document. Any unauthorised modification, use or distribution thereof, in whole or in part, in any manner whatsoever, is prohibited.

Past performance is no guarantee of future performance and is not constant over time.

Sustainability information is available at https://www.groupama-am.com/fr/finance-durable/.

The information contained in this publication is based on sources that we consider reliable, but we do not guarantee that it is accurate, complete, valid or relevant. This Document may be modified at any time without prior notice.

Under no circumstances does this non-contractual document constitute a recommendation, a solicitation of an offer or an offer for purchase, sale or arbitrage, and should in no case be interpreted as such.

Investment carries a risk of capital loss. Before investing, investors should read the UCI's prospectus or key information document (KID). These and other periodic documents can be obtained free of charge on request from Groupama AM or at www.groupama-am.com.

Sub-fund of GROUPAMA FUND GENERATIONS, an open-ended investment company (SICAV) incorporated under French law in the form of a Société Anonyme (public limited company) - domiciled at 25 rue de la Ville l'Evèque - 75008 Paris and approved by the French Financial Markets Authority (Autorité des Marchés Financiers - AMF).

Not all sub-funds of the SICAV will necessarily be registered or authorised for sale in all jurisdictions or be available to all investors. The Management Company may at any time decide to terminate the marketing of the Sub-Fund in one or more jurisdictions.

Access to the products and services presented may be subject to restrictions with regard to certain persons or certain countries. The tax treatment depends on each person's situation.

Spain: The Prospectus and the Investor Information Document available in Spanish and the annual and semi-annual reports can be obtained from Groupama Asset Management SA sucursal en España, Paseo de la Castellana 95 28 Torre Europa, Madrid, registered under number 5 in the SGIIC register of the CNMV or at www.groupama-am.com/es.

Italy: the Prospectus and the Investor Information Document available in Italian and the annual and semi-annual reports can be obtained from Groupama AM succursale italiana, Via di Santa Teresa 35, Roma or at www.groupama-am.fr/it.

