GROUPAMA CONVICTIONS NC

Fund of funds

Previously GROUPAMA SELECTION ISR CONVICTIONS N . Effective date of the name change: 24/06/2024 .

October 2024

Data as of



Marketing communication

Morningstar rating (Data as of 30/09/2024)



Category " EAA Fund EUR Moderate Allocation -Global"



Total net assets

NAV per share

Risk Return

4

Lower risk

2

5 6 Higher risk

Potentially lower return This indicator represents the risk profile displayed in the KID. The Potentially higher return risk category is not guaranteed and may change during the month.

Recommended holding period

2 years

3 years

5 years

CDDEVDA ED

7 years

Characteristics

Ticker Bloombore

Licker Bloomberg	GRPEXPA FP
Benchmark	50% MSCI World € close (net dividends reinvested) 50% Bloomberg Euro Aggregate close (coupons reinvested)
SFDR classification	Article 8
Sub-fund inception date	19/09/1997
Unit inception date	19/09/1997
Reference currency	EUR
PEA	No
PEA-PME	No
Fees	
Maximum subscription fees	2,00%
Maximum redemption fees	-

1,50%

0,20%

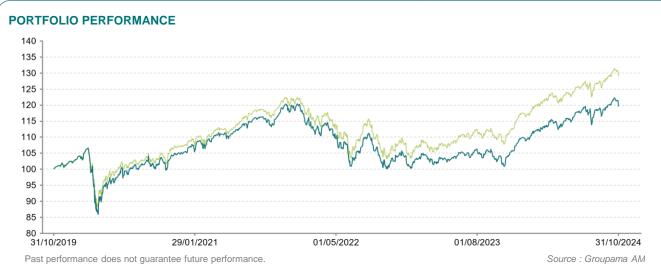
Terms and conditions Valuation frequency Daily Accumulation Type of share Minimum initial subscription: Centralisation cut-off 09:30, Paris Type of NAV per share unknown Payment D+3 Centralizer CACEIS BANK

Maximum direct management fees

Maximum indirect management fees

GROUPAMA CONVICTIONS NC

50% MSCI WORLD € CLOSE (NET DIVIDENDS REINVESTED) 50% BLOOMBERG EURO AGGREGATE CLOSE (COUPONS REINVESTED)



Net cumulative retur	ns in %									
	YTD	1	month	3 months	1 ye	ear	3 years	5 years	10	0 years
Since	29/12/23	30	0/09/24	31/07/24	31/10	0/23	29/10/21	31/10/19	3	1/10/14
Fund	9,00		-0,33	0,57	17,	60	2,04	19,60		58,89
Benchmark	9,91		0,01	1,52	18,0	66	7,82	29,00		77,98
Excess return Net annual returns ir	-0,90 1 %		-0,34	-0,94	-1,0	06	-5,78	-9,41	-	19,09
	2023	2022	2021	2020	2019	2018	2017	2016	2015	2014
Fund	9,33	-16,20	13,35	3,63	14,61	-4,86	3,46	6,16	7,46	15,7
Benchmark	13,31	-14,83	12,76	5,77	16,65	-1,06	3,83	5,94	6,75	15,9
Excess return	-3,98	-1,37	0,59	-2,14	-2,04	-3,79	-0,37	0,22	0,71	-0,16

Risk analysis				
	1 year	3 years	5 years	10 years
Volatility	6,73%	8,52%	9,65%	8,43%
Benchmark volatility	5,96%	8,47%	9,12%	8,13%
Tracking Error (Ex-post)	1,22	1,27	1,44	3,26
Information Ratio	-1,13	-1,53	-1,10	-0,37
Sharpe Ratio	1,56	-0,23	0,25	0,75
correlation coefficient	0,99	0,99	0,99	0,92
Beta	1,12	0,99	1,05	0,96
			Source :	Groupama AM

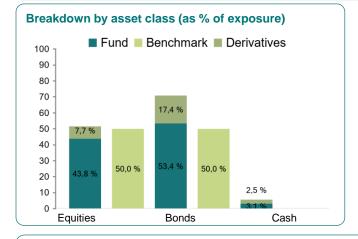
Main risks related to the portfolio
Risque actions
Risk of capital loss
Interest rate risk
Credit risk
Foreign exchange risk

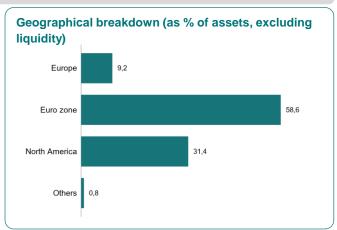




50% MSCI WORLD € CLOSE (NET DIVIDENDS REINVESTED) 50% BLOOMBERG EURO AGGREGATE CLOSE (COUPONS REINVESTED)

Portfolio structure





5 main internal funds returns (in % of the asset)

Fund	% of the asset	Fund YTD returns	Benchmark YTD returns	Excess return	Fund MTD returns	Benchmark MTD returns	Excess return
GROUPAMA EURO GOVIES - OAC	14,46%	1,09%	0,98%	0,11%	-0,93%	-0,97%	0,04%
GROUPAMA EURO BOND - OAC	12,93%	1,75%	1,73%	0,02%	-0,55%	-0,75%	0,20%
GROUPAMA EURO CREDIT - OAC	10,39%	4,27%	3,51%	0,75%	-0,10%	-0,31%	0,20%
GROUPAMA AMERICA ACTIVE EQUITY - OAC	10,15%	23,32%	22,67%	0,65%	1,38%	1,84%	-0,46%
GROUPAMA US STOCK - OAC	9,17%	19,44%	20,56%	-1,13%	-1,21%	-0,93%	-0,28%

Past performance does not guarantee future performance.

Investment team

Florent VAUTIER

Selim BOUGHALEM

Source : Groupama AM



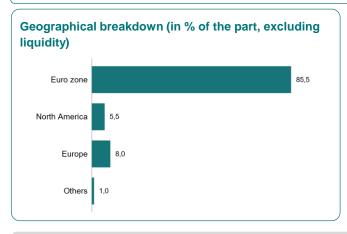


50% MSCI WORLD € CLOSE (NET DIVIDENDS REINVESTED) 50% BLOOMBERG EURO AGGREGATE CLOSE (COUPONS REINVESTED)

Fixed Income Analysis

5 main internal bond funds returns (in % of the asset)

Fund	% of the asset	Fund YTD returns	Benchmark YTD returns	Excess return	Fund MTD returns	Benchmark MTD returns	Excess return
GROUPAMA EURO GOVIES - OAC	14,46%	1,09%	0,98%	0,11%	-0,93%	-0,97%	0,04%
GROUPAMA EURO BOND - OAC	12,93%	1,75%	1,73%	0,02%	-0,55%	-0,75%	0,20%
GROUPAMA EURO CREDIT - OAC	10,39%	4,27%	3,51%	0,75%	-0,10%	-0,31%	0,20%
GROUPAMA ULTRA SHORT TERM - IC	6,82%	3,64%	3,25%	0,39%	0,38%	0,29%	0,09%
GROUPAMA EURO CREDIT SHORT DURATION - OAC	2,40%	4,42%	3,84%	0,58%	0,25%	0,08%	0,17%



Equity Analysis

5 main internal equity funds returns (in % of the asset)

Fund	% of the asset	Fund YTD returns	Benchmark YTD returns	Excess return	Fund MTD returns	Benchmark MTD returns	Excess return
GROUPAMA AMERICA ACTIVE EQUITY - OAC	10,15%	23,32%	22,67%	0,65%	1,38%	1,84%	-0,46%
GROUPAMA US STOCK - OAC	9,17%	19,44%	20,56%	-1,13%	-1,21%	-0,93%	-0,28%
GROUPAMA EUROPE STOCK - OAC	2,79%	9,83%	7,98%	1,85%	-2,35%	-3,26%	0,91%
GROUPAMA EUROPE ACTIVE EQUITY - OAC	2,79%	8,14%	7,98%	0,16%	-2,72%	-3,26%	0,54%
GROUPAMA GLOBAL DISRUPTION - OAD	2,02%	19,30%	18,54%	0,76%	-0,03%	0,76%	-0,79%



Past performance does not guarantee future performance.

Source : Groupama AM

31/10/2024

Percentage of labelled funds in portfolio

Labelled funds : 94,37%Unlabelled funds : 5,91%

				40.00
I)etai	IS Of	funds	in noi	'ttolio

Fund name	Asset class	SRI label	% of net assets
GROUPAMA EURO GOVIES	Bonds	Yes	14,47%
AMUNDI S&P 500 ESG UCITS ACC	Equities	Yes	13,21%
GROUPAMA EURO BOND	Bonds	Yes	12,93%
GROUPAMA EURO CREDIT	Bonds	Yes	10,39%
GROUPAMA AMERICA ACTIVE EQUITY	Equities	Yes	10,15%
GROUPAMA US STOCK	Equities	Yes	9,17%
GROUPAMA ULTRA SHORT TERM	Bonds	Yes	6,82%
AMUNDI INDEX EURO AGG SRI-C	Bonds	Yes	5,21%
GROUPAMA EUROPE STOCK	Equities	Yes	2,79%
GROUPAMA EUROPE ACTIVE EQUITY	Equities	Yes	2,79%
GROUPAMA EURO CREDIT SHORT DURATION	Bonds	Yes	2,40%
GROUPAMA GLOBAL DISRUPTION	Equities	No	2,02%
ISHARES MSCI CANADA ACC	Equities	No	1,75%
BNP MSCI JAPAN ESG MIN TE	Equities	Yes	1,65%
AMUNDI MSCI PAC EXJ SRI PA-C	Equities	Yes	1,46%
ODDO BHF EUR HY-CP EUR	Bonds	No	0,79%
SCHELCH OPTIMAL INCOME ESG-I	Bonds	Yes	0,68%
GROUPAMA EURO HIGH YIELD	Bonds	No	0,55%
ISHARES S&P HEALTH CARE	Equities	No	0,51%
GROUPAMA EUROPE HIGH YIELD 2028	Bonds	No	0,29%
SCOR SUS EURO HIGH YIELD	Bonds	Yes	0,25%

Groupama
ASSET MANAGEMENT

Source : Groupama AM

ESG performance indicators definition

Carbon intensity

Profiled

The carbon intensity is the weighted average greenhouse gas (GHG) emissions per million euros of revenue. Scope 1, 2 and 3 emissions are taken into account.

Scope 1 and 2 correspond to emissions directly emitted by the company and those indirectly linked to its energy consumption. Scope 3 emissions are those emitted by the company's suppliers and those emitted during the use and end of life of the products it creates

Source: MSCI, Groupama AM calculations.

Green Part

The green share is the percentage of a company's revenue devoted to economic activities that contribute positively to energy and ecological transition.

Source: Clarity AI, Groupama AM calculations

Implied temperature

Implied temperature is the difference between a company's projected carbon intensity trajectory and the reference trajectory of a climate scenario compatible with the Paris Agreements.

Source: MSCI, Groupama AM calculations.

Net job creation

Average percentage of growth in number of employees over one

year

Source: Moody's ESG, Groupama AM calculations.

Training hours

Average number of training hours per employee per year.

Source: Vigeo Eiris, Groupama AM calculations.

Human rights policy

Proportion of portfolio made up of companies that have

implemented a human rights policy.

Source: Moody's ESG, Groupama AM calculations.

Independence of directors

Proportion of portfolio made up of companies in which independent directors form a majority on the Board of Directors or Supervisory Board.

Source: Moody's ESG, Groupama AM calculations.

For more information on technical terms, please visit our website: www.groupama-am.com

Data source

© 2024 Morningstar. All rights reserved. The information, data, analysis and opinions contained herein (1) include proprietary information of Morningstar, (2) may not be copied or redistributed, (3) do not constitute investment advice offered by Morningstar, (4) are provided for information purposes only and, as such, do not constitute an offer to buy or sell any security, and (5) are not guaranteed to be correct, complete or accurate. Morningstar shall not be liable for any business decisions, damages or other losses caused by or related to such information, intelligence, analyses or opinions or their use.

Historical modifications of the benchmark (10 years)

30/09/2011 - 27/05/2016 50% MSCI World € clôture j-1 (dividendes nets réinvestis) 50% EuroMTS 5-7 ans clôture j-1 27/05/2016 - 14/05/2018 50% MSCI World closing € (net dividend reinvested) 50% Barclays Euro Aggregate Treasury

14/05/2018 - 24/08/2021 50% MSCI World clôture € (dividendes nets réinvestis) 50% BarCap Global Aggregate Treasury Hedged €
24/08/2021 - 15/11/2021 50% MSCI World clôture € (dividendes nets réinvestis) 50% Bloomberg Global Aggregate Treasury Hedged €
15/11/2021 - 30/12/2022 50% MSCI World clôture € (dividendes nets réinvestis) 50% Bloomberg EuroAgg Total Return Unhedged EUR
30/12/2022 50% MSCI World € close (net dividends reinvested) 50% Bloomberg Euro Aggregate close (coupons reinvested)



Profiled

Data as of

31/10/2024

Disclaimer

Groupama Asset Management disclaims any liability in the event of alteration, distortion or falsification of this document. Any unauthorised modification, use or distribution thereof, in whole or in part, in any manner whatsoever, is prohibited.

Past performance is no quarantee of future performance and is not constant over time.

Sustainability information is available at https://www.groupama-am.com/fr/finance-durable/.

The information contained in this publication is based on sources that we consider reliable, but we do not guarantee that it is accurate, complete, valid or relevant. This Document may be modified at any time without prior notice.

Under no circumstances does this non-contractual document constitute a recommendation, a solicitation of an offer or an offer for purchase, sale or arbitrage, and should in no case be interpreted as such.

Investment carries a risk of capital loss. Before investing, investors should read the UCl's prospectus or key information document (KID). These and other periodic documents can be obtained free of charge on request from Groupama AM or at www.groupama-am.com.

Sub-fund of GROUPAMA SELECTION, an open-ended investment company (SICAV) incorporated under French law in the form of a Société Anonyme (public limited company) - domiciled at 25 rue de la Ville l'Evèque - 75008 Paris and approved by the French Financial Markets Authority (Autorité des Marchés Financiers - AMF).

Not all sub-funds of the SICAV will necessarily be registered or authorised for sale in all jurisdictions or be available to all investors. The Management Company may at any time decide to terminate the marketing of the Sub-Fund in one or more jurisdictions.

Access to the products and services presented may be subject to restrictions with regard to certain persons or certain countries. The tax treatment depends on each person's situation.

Spain: The Prospectus and the Investor Information Document available in Spanish and the annual and semi-annual reports can be obtained from Groupama Asset Management SA sucursal en España, Paseo de la Castellana 95 28 Torre Europa, Madrid, registered under number 5 in the SGIIC register of the CNMV or at www.groupama-am.com/es.

Italy: the Prospectus and the Investor Information Document available in Italian and the annual and semi-annual reports can be obtained from Groupama AM succursale italiana, Via di Santa Teresa 35, Roma or at www.groupama-am.fr/it.

