GROUPAMA EURO GOVIES ZC

French mutual fund (FCP)



Previously GROUPAMA ETAT EURO ISR IC . Effective date of the name change: 23/09/2024 .

October 2024

Data as of





Total net assets

NAV per share

Risk Return

Lower risk

5 6 Higher risk

Potentially lower return

This indicator represents the risk profile displayed in the KID. The risk category is not guaranteed and may change during the month.

Potentially higher return

Recommended holding period

1 years

5 years

Characteristics

Ticker Bloomberg	GRPETIC FP
Benchmark	Bloomberg Euro Aggregate Treasury
SFDR classification	Article 8
Fund's inception date	02/03/2011
Unit inception date	08/12/2014
Reference currency	EUR
PEA	No
PEA-PME	No

Fees

Maximum subscription fees	2,75%
'	,
Maximum redemption fees	-
Maximum direct management fees	1,00%
Maximum indirect management fees	0,00%



Carbon intensity



184 tCO2 vs 196 for the benchmark

Green Part



0% of net assets vs 0% for the benchmark

Implied temperature



2,25 °C

vs 2,07 for the benchmark

Daily

Terms and conditions

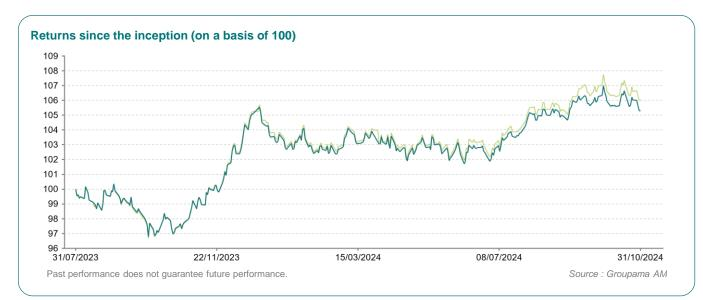
Valuation frequency

	•
Type of share	Accumulation
Minimum initial subscription :	-
Centralisation cut-off time	11:00, Paris
Type of NAV per share	unknown
Payment	D+2
Centralizer	CACEIS BANK



GROUPAMA EURO GOVIES ZC





Net cumulative returns in	%									
	YTD	1 r	month	3 months	1 ye	ear	3 years	5 years	1	0 years
Since	29/12/23	30/	/09/24	31/07/24	31/1	0/23	-	-		-
Fund	0,77	-1	0,96	0,66	7,4	1 1	-	-		-
Benchmark	0,98	-4	0,97	0,72	7,8	31	-	-		-
Excess return Net annual returns in %	-0,21	(),01	-0,06	-0,	40	-	-		-
	2023	2022	2021	2020	2019	2018	2017	2016	2015	2014
Fund	-	-	-	-	-	-	-	-	-	-
Benchmark	-	-	-	-	-	-	-	-	=	-
Excess return	-	-	-	-	-	-	-	-	-	-
									Source : G	roupama AM

Risk analysis				
	1 year	3 years	5 years	10 years
Volatility	5,01%	-	-	-
Benchmark volatility	5,00%	-	-	-
Tracking Error (Ex-post)	0,50	-	-	-
Information Ratio	-0,81	-	-	-
Sharpe Ratio	0,45	-	-	-
correlation coefficient	1,00	-	-	-
Beta	1,00	-	-	-
			Source :	Groupama AM

	Main risks related to the portfolio
	Interest rate risk
•	Credit risk
•	Risk of capital loss
•	
•	



State

Data as of

31/10/2024

UCI profile	
Number of holdings	183
Number of issuers	47
Portfolio average rating	Α

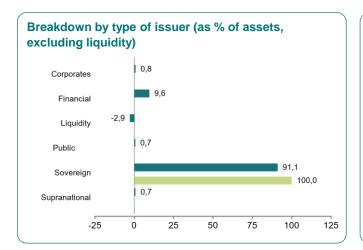
Yield to maturity	3,0%
Modified duration	7.3
Duration	7.5
Credit derivatives (in %)	0,00%



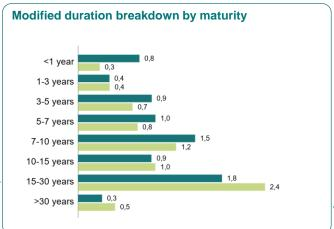
GROUPAMA EURO GOVIES ZC

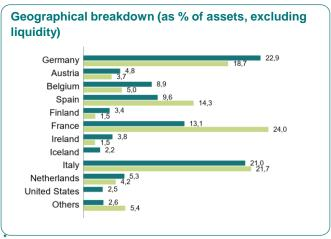
1

BLOOMBERG EURO AGGREGATE TREASURY













Source: Groupama AM

State

Data as of

31/10/2024

Ton ton	holdings in	the portfolio	(in % of	accate)
TOD ten	noidinas in	the portiono	UII 70 OI	assetsi

	Country	Sector	% of the asset
REPUBLIC OF ITALY - Groupe	Italy	Treasuries	3,7%
FEDERAL REPUBLIC OF GERMANY - Groupe	Germany	Treasuries	3,6%
REPUBLIC OF ITALY - Groupe	Italy	Treasuries	2,9%
FEDERAL REPUBLIC OF GERMANY - Groupe	Germany	Treasuries	2,9%
FEDERAL REPUBLIC OF GERMANY - Groupe	Germany	Treasuries	2,9%
FEDERAL REPUBLIC OF GERMANY - Groupe	Germany	Treasuries	2,8%
FEDERAL REPUBLIC OF GERMANY - Groupe	Germany	Treasuries	2,7%
KINGDOM OF BELGIUM - Groupe	Belgium	Treasuries	2,7%
KINGDOM OF BELGIUM - Groupe	Belgium	Treasuries	2,5%
REPUBLIC OF ITALY - Groupe	Italy	Treasuries	2,3%
Total			29,0%

Source : Groupama AM

Investment team

Marie-Françoise GIRAUD

François FREYSSINIER

Source : Groupama AM



State

Data as of

31/10/2024

Key ESG performance indicators



Fund Benchmark



ESG performance indicators					
•		Measu	rement	Coverag	e rate(*)
Criteria	ESG performance indicator	Fund	Benchmark	Fund	Benchmark
Environment	Carbon intensity (in tCO²)	184	196	99%	100%
Social	Long-term unemployment rate	6,92	6,40	90%	100%
Human Rights	Freedom of expression and citizenship	86,67	86,37	90%	100%
Governance	Control of corruption	83,69	82,69	90%	100%

(*) The coverage ratio is the percentage of stocks that contribute to the ESG indicator score For definitions of ESG performance indicators, please refer to the last page of the document.

Portfolio ESG score



Overall ESG score	79	73
Coverage rate	98%	99%

Fund

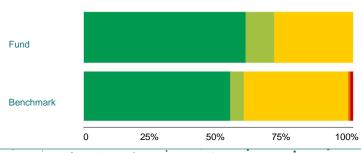
Benchmark

Score for E, S and G factors

	Fund	Benchmark
Environnement	92	95
Social	64	54
Governance	62	52

Levels A B C D E refer to the five equal portions (quintiles) into which the universe is divided, with A being the best score and E the worst.

Portfolio distribution by ESG score



Overall ESG score	Fund	Benchmark
А	60,09%	54,36%
В	10,6%	5,08%
С	29,31%	38,73%
D	0%	0,754%
E	0%	1,08%

Examples of project types financed

GASI 2,124% 2030 - ASSICURAZIONI GENERALI SPA



Environmental quality of projects



ESG quality of issuer

Satisfactory

Neutral

Unsatisfactory



ESG quality of issue

Transparency

The framework stipulates that the funds raised will be allocated to the following categories of projects:

- Green buildings: 1/ acquisition of green residential and commercial buildings in line with regionally, nationally and internationally recognised standards: LEED minimum Gold, BREEAM minimum 'Very Good' or HQE minimum Excellent or any other equivalent certification, 2/ investments in the renovation of buildings resulting in an improvement in energy efficiency of at least 30%
- Renewable energy: financing linked to the acquisition, construction, development and installation of infrastructure in renewable energy production units, such as the connection of renewable energy production units to the electricity grid and transmission through the grid. We appreciate that Generalli has introduced eligibility thresholds for renewable energies (solar, wind, hydro and geothermal).
- Energy efficiency: financing related to: 1/ improving infrastructure (e.g. LED lighting), 2/ energy storage, 3/ investment in smart grids for more efficient energy transmission and distribution or demand reduction, 4/ smart meters
 - Waste management and recycling: investment linked to waste management, the circular economy and pollution prevention and control (more
- information in the framework)
- Sustainable water management: financing linked to the development, construction, acquisition, installation and upgrading of sustainable water

management projects (more information in the framework)

Clean transport: financing linked to the development, construction, acquisition, maintenance and upgrading of low-carbon transport assets (more



For more information on technical terms, please visit our website: www.groupama-am.com

ESG performance indicators definition

Carbon intensity

The carbon intensity is the weighted average greenhouse gas (GHG) emissions per million euros of revenue. Scope 1, 2 and 3 emissions are taken into account.

Scope 1 and 2 correspond to emissions directly emitted by the company and those indirectly linked to its energy consumption. Scope 3 emissions are those emitted by the company's suppliers and those emitted during the use and end of life of the products it creates.

Source: MSCI, Groupama AM calculations.

Green Part

The green share is the percentage of a company's revenue devoted to economic activities that contribute positively to energy and ecological transition.

Source: Clarity AI, Groupama AM calculations

Implied temperature

Implied temperature is the difference between a company's projected carbon intensity trajectory and the reference trajectory of a climate scenario compatible with the Paris Agreements.

Source: MSCI, Groupama AM calculations.

Long-term unemployment rate

Score ranging from 1 (high) to 10 (low). The score is calculated from national long-term unemployment rates, defined as the percentage of the labour force aged from 15 to 64 who have been unemployed for 12 months or more.

Freedom of expression and citizenship

Perception of the extent to which citizens of a country can participate in the selection of their government, as well as freedom of speech, association, and the press. The score varies from 0 (very bad perception) to 100 (very good perception)

Control of corruption

Perception of the extent to which public power is exercised for private interests, whether small or large forms of corruption, as well as the private interests of the elites of a given state. The score varies from 0 (very bad perception) to 100 (very good perception)

For more information on technical terms, please visit our website: www.groupama-am.com

Data source

© 2024 Morningstar. All rights reserved. The information, data, analysis and opinions contained herein (1) include proprietary information of Morningstar, (2) may not be copied or redistributed, (3) do not constitute investment advice offered by Morningstar, (4) are provided for information purposes only and, as such, do not constitute an offer to buy or sell any security, and (5) are not guaranteed to be correct, complete or accurate. Morningstar shall not be liable for any business decisions, damages or other losses caused by or related to such information, intelligence, analyses or opinions or their use.

Historical modifications of the benchmark (10 years)

02/07/2012 - 01/06/2015 EuroMTS Global clôture

01/06/2015 - 01/09/2015 Barclays Capital Euro Aggregate Treasury
01/09/2015 - 07/03/2018 Bloomberg Euro Aggregate Treasury
07/03/2018 Barclays Euro Aggregate Treasury



Disclaimer

Groupama Asset Management disclaims any liability in the event of alteration, distortion or falsification of this document. Any unauthorised modification, use or distribution thereof, in whole or in part, in any manner whatsoever, is prohibited.

Past performance is no guarantee of future performance and is not constant over time.

Sustainability information is available at https://www.groupama-am.com/fr/finance-durable/.

The information contained in this publication is based on sources that we consider reliable, but we do not guarantee that it is accurate, complete, valid or relevant. This Document may be modified at any time without prior notice.

Under no circumstances does this non-contractual document constitute a recommendation, a solicitation of an offer or an offer for purchase, sale or arbitrage, and should in no case be interpreted as such.

Investment carries a risk of capital loss. Before investing, investors should read the UCI's prospectus or key information document (KID). These and other periodic documents can be obtained free of charge on request from Groupama AM or at www.groupama-am.com.

The Management Company may at any time decide to terminate the marketing of the Fund in one or more jurisdictions.

Access to the products and services presented may be subject to restrictions with regard to certain persons or certain countries. The tax treatment depends on each person's situation.

Spain: The Prospectus and the Investor Information Document available in Spanish and the annual and semi-annual reports can be obtained from Groupama Asset Management SA sucursal en España, Paseo de la Castellana 95 28 Torre Europa, Madrid, registered under number 5 in the SGIIC register of the CNMV or at www.groupama-am.com/es.

Italy: the Prospectus and the Investor Information Document available in Italian and the annual and semi-annual reports can be obtained from Groupama AM succursale italiana, Via di Santa Teresa 35, Roma or at www.groupama-am.fr/it.

Switzerland: the SICAV complies with Swiss law on distribution to qualified investors in Switzerland. The local Representative is ACOLIN Fund Services AG, Leutchenbachstrasse 50, CH-8050 Zurich and the Paying Agent for Sub-Funds registered for public offering in Switzerland is Banque Cantonale de Genève, Quai de l'Ille, CH-1204 Geneve. This document may be published, transmitted or distributed, but does not constitute an offer to the public in Switzerland. Recipients of this document in Switzerland must not pass it on to a third party without first consulting their legal advisor or other professional advisor or representative.

Belgium: the Prospectus and the Investor Information Document available in French and the current annual and semi-annual reports can be obtained from CACEIS Bank, Belgium Branch, Avenue du Port 86, 1000 Brussels or at groupama-am.fr/be.

Germany: the Prospectus and the Investor Information Document available in German and the current annual and semi-annual reports can be obtained from CACEIS Germany, Lilienthalallee 36, 80939 Munich, Germany.

Portugal: the Prospectus and the Investor Information Document available in Portuguese and the current annual and semi-annual reports can be obtained from Bancobest, rue Castilho 26, Piso 2, 1250-069 Lisbon, Portugal.

Netherlands: the Prospectus and the Investor Information Document available in Dutch and the current annual and semi-annual reports can be obtained from Groupama AM.

