ISIN Code: FR0011051622

GROUPAMA EUROPE ACTIONS IMMOBILIER ZC

French mutual fund (FCP)

Previously GROUPAMA EUROPE ACTIONS IMMOBILIER IC . Effective date of the name change: 23/09/2024 .

October 2024

Data as of

Total net assets

NAV per share

Risk Return

4

Lower risk

2

3

Higher risk

Potentially lower return This indicator represents the risk profile displayed in the KID. The risk category is not guaranteed and may change during the month.

Potentially higher return

Recommended holding period

2 years

3 years

7 years

Characteristics

| Ticker Bloomberg | GAMEAIC FP |
|-----------------------|---|
| Benchmark | FTSE EPRA/NAREIT Developed Europe Capped |
| SFDR classification | Article 8 |
| Fund's inception date | 30/06/2011 |
| Unit inception date | 30/06/2011 |
| Reference currency | EUR |
| PEA | Yes |
| PEA-PME | No |
| | |

Fees

| Maximum subscription fees | 2,75% |
|----------------------------------|-------|
| Maximum redemption fees | - |
| Maximum direct management fees | 1,20% |
| Maximum indirect management fees | 0,00% |



Marketing communication



Category " EAA Fund Property - Indirect Europe"



| Terms and conditions | | | | |
|--------------------------------|--------------|--|--|--|
| Valuation frequency | Daily | | | |
| Type of share | Accumulation | | | |
| Minimum initial subscription : | - | | | |
| Centralisation cut-off time | 11:00, Paris | | | |
| Type of NAV per share | unknown | | | |
| Payment | D+2 | | | |
| Centralizer | CACEIS BANK | | | |



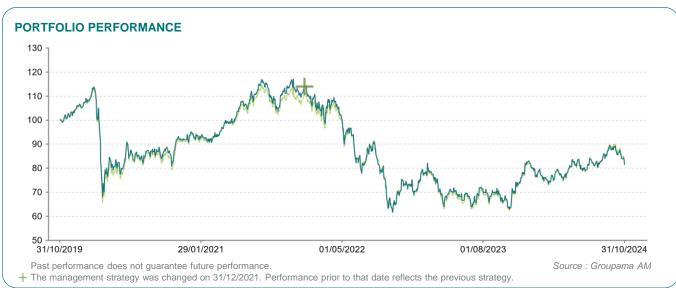
31/10/2024



GROUPAMA EUROPE ACTIONS IMMOBILIER ZC



FTSE EPRA/NAREIT DEVELOPED EUROPE CAPPED



| let cumulative retur | ns in % | | | | | | | | | |
|--|---------------------|--------|---------|----------|-------|-------|----------|----------|-------|---------|
| | YTD | 1 | month | 3 months | 1 ye | ear | 3 years | 5 years | 10 | 0 years |
| Since | 29/12/23 | 30 |)/09/24 | 31/07/24 | 31/10 | 0/23 | 29/10/21 | 31/10/19 | 31 | 1/10/14 |
| Fund | -1,20 | | -8,00 | -0,95 | 24, | 14 | -26,89 | -18,66 | | 19,85 |
| Benchmark | 0,12 | | -8,23 | -0,45 | 26, | 04 | -24,53 | -18,10 | | 20,90 |
| Excess return let annual returns ir | -1,32 1 % | | 0,23 | -0,50 | -1,9 | 90 | -2,36 | -0,56 | | -1,05 |
| | 2023 | 2022 | 2021 | 2020 | 2019 | 2018 | 2017 | 2016 | 2015 | 201 |
| Fund | 16,58 | -38,04 | 20,18 | -10,41 | 30,52 | -7,44 | 13,38 | -5,76 | 15,04 | 21,8 |
| Benchmark | 16,34 | -36,57 | 17,55 | -10,74 | 28,51 | -8,49 | 12,43 | -5,28 | 17,99 | 25,0 |
| Excess return | 0,24 | -1,46 | 2,63 | 0,32 | 2,01 | 1,05 | 0,95 | -0,49 | -2,95 | -3,1 |

| Risk analysis | | | | |
|--------------------------|--------|---------|----------|-------------|
| | 1 year | 3 years | 5 years | 10 years |
| Volatility | 17,45% | 23,19% | 24,59% | 20,06% |
| Benchmark volatility | 17,49% | 23,07% | 24,80% | 20,21% |
| Tracking Error (Ex-post) | 1,31 | 1,51 | 1,71 | 1,45 |
| Information Ratio | -1,24 | -0,65 | -0,04 | -0,06 |
| Sharpe Ratio | 0,52 | -0,58 | -0,20 | 0,11 |
| correlation coefficient | 1,00 | 1,00 | 1,00 | 1,00 |
| Beta | 0,99 | 1,00 | 0,99 | 0,99 |
| | | | Source : | Groupama Al |

| | Main risks related to the portfolio |
|---|-------------------------------------|
| • | Risk of capital loss |
| • | Risque actions |
| • | Foreign exchange risk |
| | |
| | |
| | |
| • | |
| | |



Themes and Styles

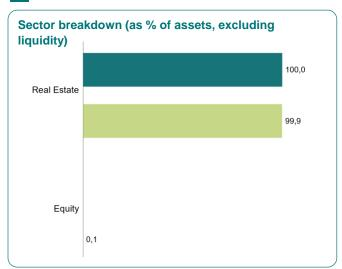
Data as of

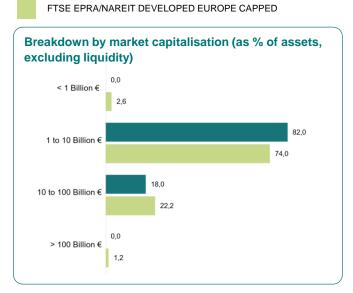
31/10/2024

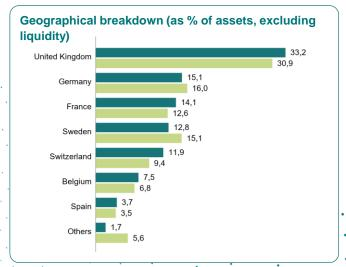
UCI profile Number of holdings 39 Average capitalization 4,96 Bn € Median capitalization 3,85 Bn €

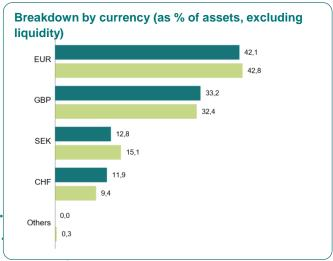


GROUPAMA EUROPE ACTIONS IMMOBILIER ZC









Top ten equity lines in the portfolio

| | Country | Sector | Asset % |
|-----------------------------|----------------|-------------|---------|
| VONOVIA SE | Germany | Real Estate | 9,02% |
| SEGRO PLC | United Kingdom | Real Estate | 8,77% |
| SWISS PRIME SITE-REG | Switzerland | Real Estate | 4,84% |
| LEG IMMOBILIEN SE | Germany | Real Estate | 4,80% |
| PSP SWISS PROPERTY AG-REG | Switzerland | Real Estate | 4,47% |
| GECINA SA | France | Real Estate | 4,44% |
| KLEPIERRE | France | Real Estate | 4,23% |
| FASTIGHETS AB BALDER-B SHRS | Sweden | Real Estate | 4,21% |
| LAND SECURITIES GROUP PLC | United Kingdom | Real Estate | 4,18% |
| WAREHOUSES DE PAUW SCA | Belgium | Real Estate | 4,17% |
| Total | | | 53,13% |



GROUPAMA EUROPE ACTIONS IMMOBILIER ZC

Themes and Styles

Data as of 31/10/2024

| Investment team Selim EL MAAOUI Nader BEN YOUNES | Juliette DE MONTETY |
|--|----------------------|
| | Source : Groupama AM |
| | |
| | |
| | |
| | |
| | |



GROUPAMA EUROPE ACTIONS IMMOBILIER ZC

Themes and Styles

Data as of

31/10/2024

Data source

© 2024 Morningstar. All rights reserved. The information, data, analysis and opinions contained herein (1) include proprietary information of Morningstar, (2) may not be copied or redistributed, (3) do not constitute investment advice offered by Morningstar, (4) are provided for information purposes only and, as such, do not constitute an offer to buy or sell any security, and (5) are not guaranteed to be correct, complete or accurate. Morningstar shall not be liable for any business decisions, damages or other losses caused by or related to such information, intelligence, analyses or opinions or their use.

Historical modifications of the benchmark (10 years)

30/06/2011 - 31/12/2021 FTSE E/N Europe closing net €

31/12/2021 FTSE EPRA/NAREIT Developed Europe Capped



GROUPAMA EUROPE ACTIONS IMMOBILIER ZC

Themes and Styles

Data as of

Disclaimer

Groupama Asset Management disclaims any liability in the event of alteration, distortion or falsification of this document. Any unauthorised modification, use or distribution thereof, in whole or in part, in any manner whatsoever, is prohibited.

Past performance is no guarantee of future performance and is not constant over time.

Investment carries a risk of capital loss. Before investing, investors should read the UCI's prospectus or key information document (KID). These and other periodic documents can be obtained free of charge on request from Groupama AM or at www.groupama-am.com.

Sustainability information is available at https://www.groupama-am.com/fr/finance-durable/.

The information contained in this publication is based on sources that we consider reliable, but we do not guarantee that it is accurate, complete, valid or relevant. This Document may be modified at any time without prior notice.

Under no circumstances does this non-contractual document constitute a recommendation, a solicitation of an offer or an offer for purchase, sale or arbitrage, and should in no case be interpreted as such.

