ISIN Code: FR0012098531

## **GROUPAMA EURO STOCK IC**

French mutual fund (FCP)



Previously GROUPAMA EURO EQUITIES M . Effective date of the name change: 23/09/2024 .

October 2024

Data as of

**Total net assets** 

**NAV** per share

**Risk Return** 

Lower risk

2 3

Higher risk

Potentially lower return

This indicator represents the risk profile displayed in the KID. The risk category is not guaranteed and may change during the month.

4

Potentially higher return

## **Recommended holding period**

2 years

3 years

7 years

### Characteristics

Ticker Bloomberg	GROEUEM FP
Benchmark	MSCI Euro closing (net dividend reinvested)
SFDR classification	Article 8
Fund's inception date	19/09/2014
Unit inception date	19/09/2014
Reference currency	EUR
PEA	Yes
PEA-PME	No

### **Fees**

Maximum subscription fees	3,00%
Maximum redemption fees	-
Maximum direct management fees	1,00%
Maximum indirect management fees	0,00%

Morningstar rating (Data as of 30/09/2024)

Marketing communication



Category " EAA Fund Eurozone Large-Cap Equity"

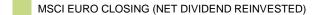


### **Terms and conditions**

Valuation frequency	Daily
Type of share	Accumulation
Minimum initial subscription :	-
Centralisation cut-off time	11:00, Paris
Type of NAV per share	unknown
Payment	D+2
Centralizer	CACEIS BANK









Net cumulative returns	s in %									
	YTD	1	month	3 months	1 ye	ear	3 years	5 years		10 years
Since	29/12/23	30	0/09/24	31/07/24	31/10	0/23	29/10/21	31/10/19	;	31/10/14
Fund	7,34		-3,33	-1,12	19,	81	17,01	50,28		106,32
Benchmark	7,67		-3,52	-0,91	19,	85	16,36	44,01		95,50
Excess return  Net annual returns in 9	-0,33		0,19	-0,20	-0,0	04	0,66	6,28		10,82
	2023	2022	2021	2020	2019	2018	2017	2016	2015	2014
Fund	21,92	-12,02	24,70	1,26	25,90	-12,52	10,82	4,66	8,89	-
Benchmark	20,96	-11,80	23,58	-2,19	25,16	-12,11	11,23	4,37	8,27	-
Excess return	0,96	-0,22	1,12	3,45	0,74	-0,41	-0,41	0,29	0,62	-

Risk analysis				
	1 year	3 years	5 years	10 years
Volatility	14,00%	17,31%	21,47%	18,69%
Benchmark volatility	13,64%	16,90%	21,32%	18,57%
Tracking Error (Ex-post)	0,96	1,20	1,25	1,11
Information Ratio	0,07	0,17	0,79	0,52
Sharpe Ratio	0,84	0,14	0,31	0,54
correlation coefficient	1,00	1,00	1,00	1,00
Beta	1,02	1,02	1,01	1,00
			Source :	Groupama AM

	Main risks related to the portfolio
•	Equity risk
•	Risk of capital loss
•	Use of derivatives
	Liquidity risk
•	
•	
1	

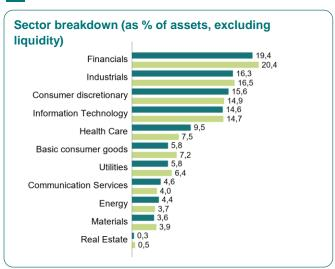


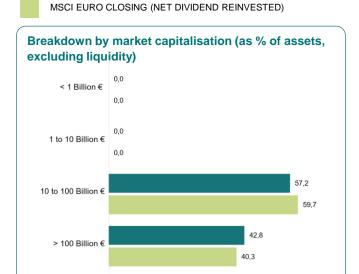
### **UCI** profile

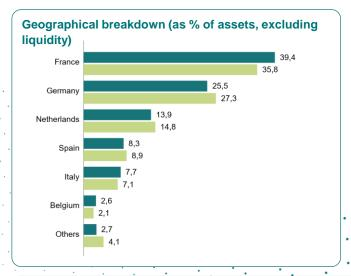
Number of holdings	82
Average capitalization	64,23 Bn €
Median capitalization	42,43 Bn €

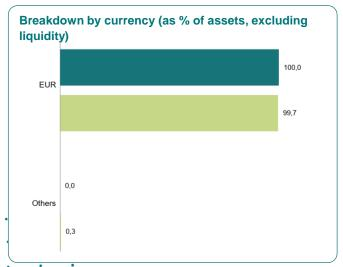


GROUPAMA EURO STOCK IC









### Top ten equity lines in the portfolio

	Country	Sector	Asset %
ASML HOLDING NV	Netherlands	Information Technology	6,05%
SAP SE	Germany	Information Technology	5,61%
LVMH MOET HENNESSY LOUIS VUI	France	Consumer discretionary	4,31%
SCHNEIDER ELECTRIC SE	France	Industrials	3,64%
SIEMENS AG-REG	Germany	Industrials	3,24%
TOTALENERGIES SE	France	Energy	3,14%
SANOFI	France	Health Care	2,60%
DEUTSCHE TELEKOM AG-REG	Germany	Communication Services	2,54%
ALLIANZ SE-REG	Germany	Financials	2,49%
L'OREAL	France	Basic consumer goods	2,36%
Total			36,00%



# **GROUPAMA EURO STOCK IC**

France / Europe Data as of 31/10/202

Investment team Selim BOUGHALEM	
	Source : Groupama AM



## **GROUPAMA EURO STOCK IC**

France / Europe

Data as of

31/10/2024

### **Data source**

© 2024 Morningstar. All rights reserved. The information, data, analysis and opinions contained herein (1) include proprietary information of Morningstar, (2) may not be copied or redistributed, (3) do not constitute investment advice offered by Morningstar, (4) are provided for information purposes only and, as such, do not constitute an offer to buy or sell any security, and (5) are not guaranteed to be correct, complete or accurate. Morningstar shall not be liable for any business decisions, damages or other losses caused by or related to such information, intelligence, analyses or opinions or their use.

### Historical modifications of the benchmark (10 years)

Nο



### GROUPAMA EURO STOCK IC

France / Europe

Data as of

#### **Disclaimer**

Groupama Asset Management disclaims any liability in the event of alteration, distortion or falsification of this document. Any unauthorised modification, use or distribution thereof, in whole or in part, in any manner whatsoever, is prohibited.

Past performance is no guarantee of future performance and is not constant over time.

Investment carries a risk of capital loss. Before investing, investors should read the UCI's prospectus or key information document (KID). These and other periodic documents can be obtained free of charge on request from Groupama AM or at www.groupama-am.com.

Sustainability information is available at https://www.groupama-am.com/fr/finance-durable/.

The information contained in this publication is based on sources that we consider reliable, but we do not guarantee that it is accurate, complete, valid or relevant. This Document may be modified at any time without prior notice.

Under no circumstances does this non-contractual document constitute a recommendation, a solicitation of an offer or an offer for purchase, sale or arbitrage, and should in no case be interpreted as such.

