

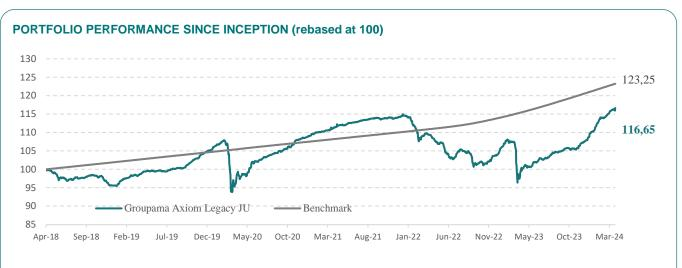
Subordinated financial debt

Data as of

28/03/2024

GROUPAMA AXIOM LEGACY JU

BENCHMARK (Euribor 3M + 3%)



Past performance does not guarantee future results.

Source : Axiom Alternative Investments

Cumulative returns in %

	1 month	3 months	YTD	1 year	3 years	5 years	10 years	Inception
Since	29/02/2024	29/12/2023	29/12/2023	31/03/2023	31/03/2021	29/03/2019	-	02/06/2017
Fund	1,39%	5,83%	5,83%	17,59%	5,38%	18,59%	-	16,65%
Benchmark	0,52%	1,69%	1,69%	6,81%	14,03%	20,10%	-	23,25%
Difference	0,87%	4,14%	4,14%	10,78%	-8,65%	-1,51%	-	-6,60%

(*) YTD (Year to Date): performance since the beginning of the current year.

Annual returns in % (since inception)

	2017	2018	2019	2020	2021	2022	2023
Fund	-	-	9,94%	3,35%	5,35%	-9,37%	6,23%
Benchmark	-	-	2,68%	2,62%	2,49%	3,37%	6,50%
Difference	-	-	7,25%	0,73%	2,86%	-12,73%	-0,27%

Source : Axiom Alternative Investments

Main risks

Credit risk: this risk arises from the possibility that an issuer of bonds or debt securities may not be able to honour its payment obligations, i.e. the payment of coupons and/or the repayment of capital at maturity. Such a default may result in a decrease in the net asset value of the sub-fund (including total return swaps or DPSs). This also includes the risk of a downgrade of the issuer's credit rating.

•

Counterparty risk: A sub-fund that invests in OTC derivatives may be exposed to the risk arising from the creditworthiness of its counterparties and their ability to meet the terms of such contracts. The sub-fund may enter into forward contracts, options and swaps, including CDS, or use derivative techniques, which involves the risk that the counterparty may not meet its obligations under each contract.

Liquidity risk: risk arising from the difficulty or impossibility of selling securities held in the portfolio when necessary and at the price at which the portfolio is valued, due to the limited size of the market or insufficient trading volumes on the market where these securities are usually traded. The realisation of this risk may result in a decrease in the net asset value of the sub-fund.

Use of derivatives: If a sub-fund whose performance is linked to an underlying asset frequently invests in derivatives or securities other than the underlying asset, derivative techniques will be used to link the value of the shares to the performance of the underlying asset. While the prudent use of such derivative techniques may be beneficial, derivatives also involve risks which in some cases may be greater than the risks associated with more traditional instruments. Transaction costs may be associated with the use of such derivatives.

Sustainability risk: An event or situation in the environmental, social or governance field which, if it occurred, could have an actual or potential negative impact on the value of the investment or commitment.

Risk of loss of capital: the sub-funds do not offer any protection or guarantee. As a result, investors may not be able to fully recover their initial investment.

For more information on risks, please consult the fund prospectus.

ASSET MANAGEMENT



Subordinated financial debt

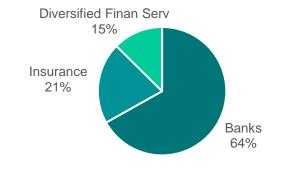
Data as of


28/03/2024

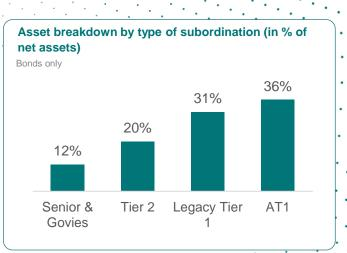
Risk analysis (on 1 year)

Volatility 1 an	2,59%
Sharpe Ratio	3,28
Credit Sensitivity	3,77
Duration	2,56

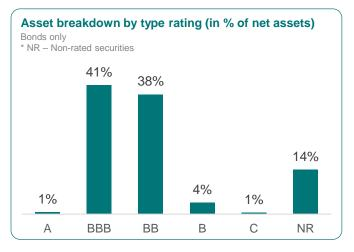








Yield to call	7,46%
Spread	403
Average rating by issuers (WARF)	BBB+
Average rating by instruments (WARF)	BB+



Asset breakdown by geography (in % of net assets)



Top 10 holdings (in % of net assets)

Holding	%
CCF HOLDING SAS	3,71%
LEASEPLAN CORPORATION NV	3,66%
BNP PARIBAS	3,21%
AEGON LTD	2,67%
UNICREDIT SPA	2,62%
VAN LANSCHOT NV	2,60%
INTESA SANPAOLO SPA	2,51%
OLDENBURGISCHE LANDESBK	2,32%
STANDARD CHARTERED PLC	2,31%
IKB DEUTSCHE INDUSTRIEBK	2,21%

•

.

Source : Axiom Alternative Investments



For more information on technical terms, please consult our website: www.groupama-am.com

Subordinated financial debt

28/03/2024

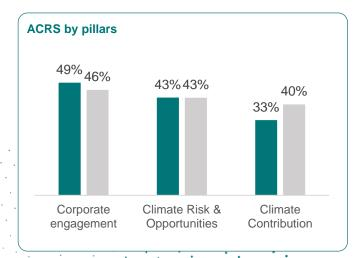


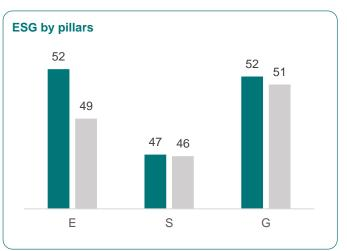
GROUPAMA AXIOM LEGACY

INVESTMENT UNIVERSE

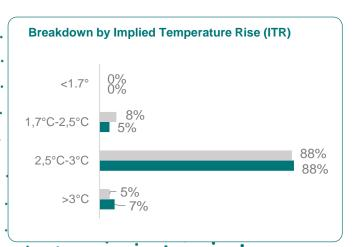
ESG performance indicators

	GROUPAM	GROUPAMA AXIOM LEGACY		Universe		
	Average	Issuer coverage	Average	Issuer coverage		
ACRS	40%	34	42%	76		
°C	2.8	50	2.8	96		
ESG	49	60	49	290		





Fop 5 holdings by ACRS			
	ACRS	ESG	ITR
DE VOLKSBANK NV	63%	N/A	2.4
DRESDNER FNDG TRUST I	53%	54	2.7
AXA SA	52%	81	3.6
NATL WESTMINSTER BANK	52%	51	2.8
STANDARD CHARTERED PLC	51%	46	2.9



Source : Axiom Alternative Investments

Groupama ASSET MANAGEMENT For more inform

For more information on technical terms, please consult our website: www.groupama-am.com

Subordinated financial debt

Management team

Paul GAGEY

Monthly comment

Source : Axiom Alternative Investments

28/03/2024

Data as of

In March, Groupama Axiom Legacy delivered a positive performance of +1.28% (P share class), bringing the 2024 performance to +5.52%.

The FED upgraded their growth projection for 2024 (from 1.4% to 2.1%) and lifted their core PCE estimate (from 2.4% to 2.6%). Three rate cuts are still planned for 2024 according to the dot plot. The ECB repeated its intention to have a first cut in June.

Credit indices were stable, with the Xover finishing the month at c. 300 bps vs. 115 bps for the Subfin.

Economic data has improved, with both the US and European Citi Economic Surprise Indices positive. However, the progress towards 2% inflation seems fragile and vulnerable to a pick-up in commodity and goods prices.

German lenders exposed to US CRE, notably Aareal and Deutsche Pfandbriefbank, are in a better position. Helaba posted record FY23 net profits despite the increased losses in the real estate division.

Fund activity

Source : Axiom Alternative Investments

We participated in the primary market with the acquisition of the Fineco bank SPA perpetual subordinated bond. This is an AT1 security with a first call option in 2029. This Italian bank, owned by Unicredit until 2019, specialises in online brokerage for retail customers. It has a strong market share. Our investment, rated BB- by Standard & Poor's, offers a 7.5% yield in euros.



Subordinated financial debt

Our ESG and climate approach

General methodology

The selection is based on the following ESG tools :

- Exclusion policy: determines the exclusions we make due to proven controversies, non-adherence to major initiatives such as the PRB (Principle for . Responsible Banking) and sector or thematic restrictions.
- ACRS Axiom Climate Readiness Score: in-house climate rating methodology.
- . ESG Database: analysis of ESG factors and their rating.

The combination of all these tools allows us to offer a fund with an ESG score higher than that of issuers in the top three quartiles of its investment universe.

Our climate methodology

The fund is targeting leading issuers in terms of climate change integration. It evaluates issuers based on :



Corporate engagement

Sets the priority level given to climate change by the board and top management, the company's climate strategy, and corresponding objectives, as well as the degree of transparency of communication and the means deployed to address climate change.

Assesses the processes and tools used to identify, measure and mitigate the issuer's exposure to climate-related risks, as well as its approach to seizing opportunities arising from the energy transition.

Climate risk and opportunities



Assesses the share of the issuer's investments and/or loans in companies or financial instruments that seek to contribute to the "greening" of the economy as well as the products or solutions offered that aim to combat climate change. In the case of banks, Axiom AI is computing an ITR metric (Implied Temperature Rise).

ITR (Implied Temperature Rise)	Also known as 2° alignment metric, is a forward-looking measure that attempts to estimate a global temperature associated with the greenhouse gas emissions of entities in a portfolio or investment strategy.
ESG	Refers to the Environmental, Social and Governance (ESG) criteria that enable an analysis of a company's non-financial performance.
Energy transition	Refers to the transition from the current energy production system, mainly based on fossil fuels, to an energy mix based largely on renewable or low carbon energies.

Management constraints

The UCITS may invest on issuers with a minimum rating of investment grade and up to 20% on high-yield (so-called "speculative") issuers or unrated issuers. The proportion of investments in interest rate products will be between 0 and 110% of net assets. It may invest up to 20% of its net assets in "Additional Tier1" or "Coco Bonds". The UCITS may invest up to 50% of its net assets and up to 10% of its net assets in preferred shares. The UCITS equity exposure will not exceed 50% of its net assets.

Historical modifications of the benchmark (10 years)

None

Disclaimer

Groupama Asset Management revises all the external data received.

The information contained in this document is provided purely for information purposes.

Please consult the sales teams at Groupama Asset Management and its subsidiaries for a personalised recommendation.

Any unauthorised use or distribution of this document, either in whole or in part, by any means whatsoever, is prohibited.

Groupama Asset Management and its subsidiaries cannot be held responsible in the event of any alteration, deletion or falsification of the information contained in this document. The information contained in this publication is based on sources which we consider to be reliable. However, we cannot guarantee that it will be totally precise, complete, valid or relevant.

This non-contractual document by no means constitutes a recommendation, a request for a bid or a purchase, sale or arbitration offer and must under no circumstances be interpreted as such.

All investors must consult the fund prospectus/regulations or key investor information document (KIID) prior to any investment. The state of the origin of the fund is France.

In Switzerland, the representative is ACOLIN Fund Services AG, Leutschenbachstrasse 50, CH-8050 Zurich, whilst the paying agent is Banque Cantonale de Genève, quai de l'Ile 17, CH-1204 Geneva. The prospectus, the key information documents or the key investor information documents, the fund regulation as well as the annual and semi-annual reports may be obtained free of charge from the representative. Past performance is no indication of current or future performance. The performance data do not take account of the commissions and costs incurred on the issue and redemption of units. These documents and the latest period document can be obtained from Groupama Asset Management upon request

