ISIN Code: FR001400NNI8

# GROUPAMA DYNAMIC BOND MEDIUM TERM IC

French mutual fund (FCP)

October 2024

Data as of

31/10/2024

**Total net assets** 

**NAV** per share

**Risk Return** 

Lower risk

3

4

5 6 Higher risk

Potentially lower return This indicator represents the risk profile displayed in the KID. The Potentially higher return risk category is not guaranteed and may change during the month.

Recommended holding period

2 years

3 years

5 years

7 years

### **Characteristics**

Ticker Bloomberg	GRDBMIC FP
Benchmark	Bloomberg Euro Aggregate 3 - 5 years Total Return Index close coupons reinvested
SFDR classification	Article 8
Fund's inception date	14/05/2024
Unit inception date	14/05/2024
Reference currency	EUR
PEA	No
PEA-PME	No
Fees	
Maximum subscription fees	2,00%
Maximum redemption fees	-
Maximum direct management fees	0,60%
Maximum indirect management fees	0,00%



Marketing communication

### **Carbon intensity**



259 tCO2 vs 480 for the universe

### **Green Part**



3% of net assets 3% for the universe

### **Terms and conditions**

Valuation frequency	Daily
Type of share	Accumulation
Minimum initial subscription :	-
Centralisation cut-off time	11:00, Paris
Type of NAV per share	unknown
Payment	D+2
Centralizer	CACEIS BANK





GROUPAMA DYNAMIC BOND MEDIUM TERM IC



BLOOMBERG EURO AGGREGATE 3 - 5 YEARS TOTAL RETURN INDEX CLOSE COUPONS REINVESTED

### Returns since the inception (on a basis of 100)

The share was launched on 2024-05-14.In accordance with regulations, performance will be displayed starting from one year of historical data.

Past performance does not guarantee future performance.

Source: Groupama AM

### Net cumulative returns in %

	YTD	1	month	3 months	1 ye	ar	3 years	5 years	10	) years
Since	-	30	/09/24	31/07/24	-		-	-		-
Fund	-		-	-	-		-	-		-
Benchmark	-		-	-	-		-	-		-
Excess return  Net annual returns in %	-		-	-	-		-	-		-
	2023	2022	2021	2020	2019	2018	2017	2016	2015	2014
Fund	-	-	-	-	-	-	-	-	-	-
Benchmark	-	-	-	-	-	-	-	-	-	-

Source : Groupama AM

### Risk analysis

Excess return

	1 year	3 years	5 years	10 years
Volatility	-	-	-	-
Benchmark volatility	-	-	-	-
Tracking Error (Ex-post)	-	-	-	-
Information Ratio	-	-	-	-
Sharpe Ratio	-	-	-	-
correlation coefficient	-	-	-	-
Beta	-	-	-	-
			Source :	Groupama AM

Groupama ASSET MANAGEMENT Aggregate

Data as of

31/10/2024

## **UCI** profile

Number of holdings	126
Number of issuers	93
Portfolio average rating	BBB

Yield to maturity	3,1%
Modified duration	3.7
Duration	3.1
Credit derivatives (in %)	-0,39%

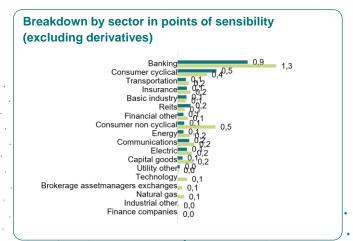


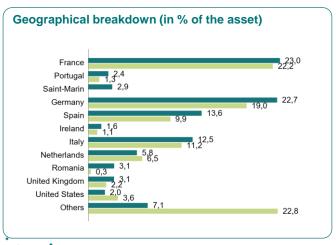
GROUPAMA DYNAMIC BOND MEDIUM TERM IC

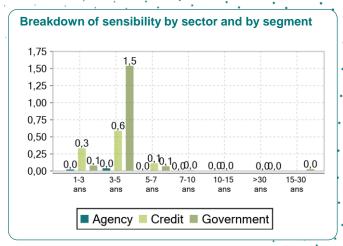
# Financial Institutions Industrial Agency Utility Covered Securitized Local Authorities Pinancial Institutions 11,6% 14,9% 11,0% 49,9% 58,5% 49,9% 58,5%

















Aggregate

Data as of

31/10/2024

	Country	Sector	% of the asset
FEDERAL REPUBLIC OF GERMANY - Groupe	Germany	Treasuries	8,7%
FEDERAL REPUBLIC OF GERMANY - Groupe	Germany	Treasuries	7,5%
KINGDOM OF SPAIN	Spain	Treasuries	6,6%
FRENCH REPUBLIC - Groupe	France	Treasuries	6,0%
REPUBLIC OF ITALY - Groupe	Italy	Treasuries	4,6%
FRENCH REPUBLIC - Groupe	France	Treasuries	4,1%
REPUBLIC OF ITALY - Groupe	Italy	Treasuries	2,9%
ROMANIA - Groupe	Romania	Sovereign	2,8%
REPUBLIC OF SAN MARINO	Saint-Marin	Sovereign	2,6%
FEDERAL REPUBLIC OF GERMANY - Groupe	Germany	Treasuries	1,5%
Total			47,5%

Source : Groupama AM

### **Investment team**

**Damien MARTIN** 

François FREYSSINIER

Source : Groupama AM



Aggregate

Data as of

31/10/2024



ESG performa	ance indicators				
•		Measu	rement	Coverage rate(*)	
Criteria	ESG performance indicator	Fund	Universe	Fund	Universe
Environment	Carbon intensity (in tCO²)	259	480	96%	92%
Social	Net job creation (in %)	4%	2%	39%	97%
	Training hours (in hours)	31	25	34%	54%
Human Rights	Human rights policy (in %)	95%	95%	39%	99%
Governance	Independance of directors (in %)	82%	52%	39%	99%

<sup>(\*)</sup> The coverage ratio is the percentage of stocks that contribute to the ESG indicator score For definitions of ESG performance indicators, please refer to the last page of the document.

### Portfolio ESG score

# A B C D E

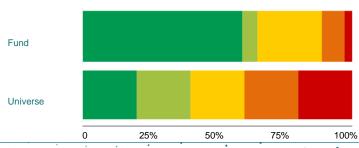
	Fund	Universe
Overall ESG score	73	60
Coverage rate	86%	100%

### Score for E, S and G factors

	Fund	Universe
Environment	82	60
Social	63	60
Governance	59	60

Levels A B C D E refer to the five equal portions (quintiles) into which the universe is divided, with A being the best score and E the worst.

# Portfolio distribution by ESG score



Overall ESG score	Fund	Universe
А	59,2%	20,0%
В	5,6%	20,0%
С	23,9%	20,0%
D	8,4%	20,0%
E	2,8%	20,0%

### Best portfolio's ESG score

Value	Sector	Weight	ESG rating
DBR 4 3/4 07/04/28 - 04/07/28	Treasuries	8,74%	A
OBL 2.2 04/13/28 - 13/04/28	Treasuries	7,51%	Α
FRTR 5 1/2 04/25/29 - 25/04/29	Treasuries	6,05%	A
FRTR 0 3/4 05/25/28 - 25/05/28	Treasuries	4,13%	Α
DBR 2.1 11/15/29 - 15/11/29	Treasuries	1,51%	A



### **GROUPAMA DYNAMIC BOND MEDIUM TERM IC**

Aggregate

Data as of

31/10/2024

### **Data source**

© 2024 Morningstar. All rights reserved. The information, data, analysis and opinions contained herein (1) include proprietary information of Morningstar, (2) may not be copied or redistributed, (3) do not constitute investment advice offered by Morningstar, (4) are provided for information purposes only and, as such, do not constitute an offer to buy or sell any security, and (5) are not guaranteed to be correct, complete or accurate. Morningstar shall not be liable for any business decisions, damages or other losses caused by or related to such information, intelligence, analyses or opinions or their use.

Historical modifications of the benchmark (	10	years)	)
---	----	--------	---

No



### GROUPAMA DYNAMIC BOND MEDIUM TERM IC

Aggregate

Data as of

31/10/2024

### **Disclaimer**

Groupama Asset Management disclaims any liability in the event of alteration, distortion or falsification of this document. Any unauthorised modification, use or distribution thereof, in whole or in part, in any manner whatsoever, is prohibited.

Past performance is no quarantee of future performance and is not constant over time.

Sustainability information is available at https://www.groupama-am.com/fr/finance-durable/.

The information contained in this publication is based on sources that we consider reliable, but we do not guarantee that it is accurate, complete, valid or relevant. This Document may be modified at any time without prior notice.

Under no circumstances does this non-contractual document constitute a recommendation, a solicitation of an offer or an offer for purchase, sale or arbitrage, and should in no case be interpreted as such.

Investment carries a risk of capital loss. Before investing, investors should read the UCI's prospectus or key information document (KID). These and other periodic documents can be obtained free of charge on request from Groupama AM or at www.groupama-am.com.

The Management Company may at any time decide to terminate the marketing of the Fund in one or more jurisdictions.

Access to the products and services presented may be subject to restrictions with regard to certain persons or certain countries. The tax treatment depends on each person's situation.

Spain: The Prospectus and the Investor Information Document available in Spanish and the annual and semi-annual reports can be obtained from Groupama Asset Management SA sucursal en España, Paseo de la Castellana 95 28 Torre Europa, Madrid, registered under number 5 in the SGIIC register of the CNMV or at www.groupama-am.com/es.

Italy: the Prospectus and the Investor Information Document available in Italian and the annual and semi-annual reports can be obtained from Groupama AM succursale italiana, Via di Santa Teresa 35, Roma or at www.groupama-am.fr/it.

Switzerland: the SICAV complies with Swiss law on distribution to qualified investors in Switzerland. The local Representative is ACOLIN Fund Services AG, Leutchenbachstrasse 50, CH-8050 Zurich and the Paying Agent for Sub-Funds registered for public offering in Switzerland is Banque Cantonale de Genève, Quai de l'Ille, CH-1204 Geneve. This document may be published, transmitted or distributed, but does not constitute an offer to the public in Switzerland. Recipients of this document in Switzerland must not pass it on to a third party without first consulting their legal advisor or other professional advisor or representative.

Belgium: the Prospectus and the Investor Information Document available in French and the current annual and semi-annual reports can be obtained from CACEIS Bank, Belgium Branch, Avenue du Port 86, 1000 Brussels or at groupama-am.fr/be.

Germany: the Prospectus and the Investor Information Document available in German and the current annual and semi-annual reports can be obtained from CACEIS Germany, Lilienthalallee 36, 80939 Munich, Germany.

Portugal: the Prospectus and the Investor Information Document available in Portuguese and the current annual and semi-annual reports can be obtained from Bancobest, rue Castilho 26, Piso 2, 1250-069 Lisbon, Portugal.

Netherlands: the Prospectus and the Investor Information Document available in Dutch and the current annual and semi-annual reports can be obtained from Groupama AM.

