GROUPAMA EURO FINANCIAL DEBT NC

French mutual fund (FCP)

April 2025

Data as of

The investment management objective is to achieve an annualized return equal to or greater than that of its performance indicator, which is the index composed of 40% ICE BofA Contingent Capital (Euro hedged) and 60% ICE BofA Euro Financial, after deduction of management fees, over the recommended investment period of more than 4 years. To achieve this, the portfolio manager may use active, discretionary management to invest mainly in bonds issued by financial institutions that meet ESG (Environmental, Social and Governance) criteria.

Total net assets

NAV per share

1 122,62 €

Risk Return

Lower risk

4 5 Higher risk

Potentially lower return

This indicator represents the risk profile displayed in the KID. The risk category is not guaranteed and may change during the month.

Potentially higher return

Recommended holding period

3 years

5 years

6

Characteristics

Ticker Bloomberg	GRAL21N FP
Benchmark	40% ICE BofA Contingent Capital Index 60% ICE BofA Euro Financial
SFDR classification	Article 8
Fund's inception date	31/05/2017
Unit inception date	31/05/2017
Reference currency	EUR
PEA	No
PEA-PME	No

Fees

Maximum subscription fees	5,00%
Maximum redemption fees	
Maximum direct management fees	1,50%
Maximum indirect management fees	0,00%



Marketing communication

Morningstar rating (Data as of 31/03/2025)



Category " EAA Fund EUR Subordinated Bond"



Carbon intensity



138 tCO2 vs 499 for the universe

Green Part



of net assets

- for the universe

Implied temperature



2,02 °C

- for the universe

Daily

Terms and conditions

Valuation frequency

Type of share	Accumulation
Minimum initial subscription :	-
Centralisation cut-off time	11:00, Paris
Type of NAV per share	unknown
Payment	D+2
Transfer agent	CACEIS BANK



30/04/2025



GROUPAMA EURO FINANCIAL DEBT NC

Benchmark*



Past performance does not guarantee future performance.

The management strategy was changed on 10/12/2024. Performance prior to that date reflects the previous strategy.

Source : Groupama AM

*Euribor 3 months +3% until 10/12/2024 then 40% ICE BofA Contingent Capital Index (hedged in Euro) and 60% ICE BofA Euro Financial

Net cumulative returns in %

	YTD	1 month	3 months	1 year	3 years	5 years	10 years
Since	31/12/24	31/03/25	31/01/25	30/04/24	29/04/22	30/04/20	-
Fund	1,24	-0,08	-0,01	7,86	10,32	17,73	-
Benchmark	1,13	0,35	0,23	4,69	17,05	22,91	-
Excess return	0,11	-0,43	-0,25	3,17	-6,73	-5,18	-

Net annual returns in %

	2024	2023	2022	2021	2020	2019	2018	2017	2016	2015
Fund	12,47	3,41	-11,86	4,11	1,12	6,25	-6,51	-	-	-
Benchmark	5,94	6,57	3,33	2,44	2,57	2,65	2,68	-	-	-
Excess return	6,52	-3,16	-15,19	1,67	-1,45	3,60	-9,19	-	-	-

Source : Groupama AM

Main risks related to the portfolio

Credit risk: A possible downgrading of the issuer's credit rating or default may have a negative impact on the share price.

Counterparty risk: This is the risk of a counterparty defaulting on its obligations, which could lead to a fall in net asset value.

Liquidity risk: Liquidity risk arises from the difficulty of finding market counterparties or reasonable prices in certain exceptional market circumstances.

Sustainability risk: an event occured in the environmental, social or governance field which, if it materialized, could have an actual or potential negative impact on the value of the investment or commitment.

Risk of capital loss: The sub-funds offer no protection or guarantee. Consequently, investors may not be able to recover their initial investment in full.

Use of derivatives: If a sub-fund whose performance is linked to an underlying asset frequently invests in derivatives or securities other than the underlying asset, derivative techniques will be used to link the value of the shares to the performance of the underlying asset. While the prudent use of such derivative techniques may be beneficial, derivatives also involve risks which in some cases may be greater than the risks associated with more traditional instruments. Transaction costs may be associated with the use of such derivatives.

Source : Groupama AM

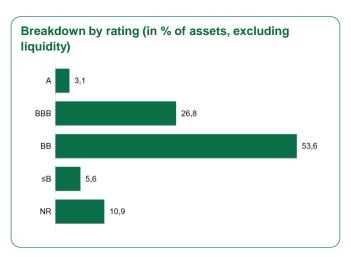


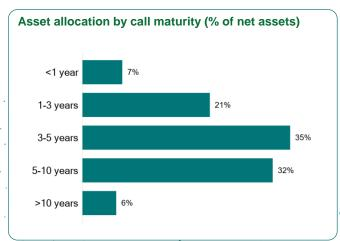
Risk analysis

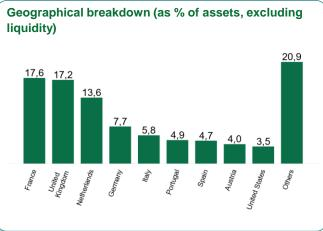
Volatility on 1 year	2,91%
Sharpe ratio (3 years)	0,154
Credit sensitivity	3,84
Rate duration	3,19

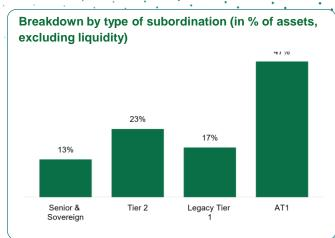
Z-Spread	287 bp
Yield to worst	5,71%
Average issuer rating (GAM LT rating)	BBB
Issuing average rating (WARF)	BB+

Breakdown by type of issuer (in % of the asset) Financial Serverses in Security 12% Insurance 17% Banks 69%









Top ten issuers (as % of net assets)	
CCF HOLDING SAS	3,1%
ASR NEDERLAND NV - Groupe	3,0%
NIBC BANK NV	2,6%
SOCIETE GENERALE - Groupe	2,2%
CASSA DI RISPARMIO ASTI	2,0%
INTESA SANPAOLO SPA - Groupe	2,0%
BANK MILLENNIUM SA	2,0%
BARCLAYS PLC	1,9%
BARCLAYS BANK PLC	1,8%
BNP PARIBAS - Groupe	1,8%

Source : Groupama AM



GROUPAMA EURO FINANCIAL DEBT NC

Subordinated bonds

Data as of

30/04/2025

Investment team

Thibault DOUARD Nicolas GOUJU Guillaume LACROIX

Anne-Claire DAUSSUN

Source : Groupama AM



ESG performance indicators definition

Carbon intensity

The carbon intensity is the weighted average greenhouse gas (GHG) emissions per million euros of revenue. Scope 1, 2 and 3 emissions are taken into account.

Scope 1 and 2 correspond to emissions directly emitted by the company and those indirectly linked to its energy consumption. Scope 3 emissions are those emitted by the company's suppliers and those emitted during the use and end of life of the products it creates.

Source: MSCI, Groupama AM calculations.

Green Part

The green share is the percentage of a company's revenue devoted to economic activities that contribute positively to energy and ecological transition.

Source: Clarity AI, Groupama AM calculations

Implied temperature

Implied temperature is the difference between a company's projected carbon intensity trajectory and the reference trajectory of a climate scenario compatible with the Paris Agreements.

Source: MSCI, Groupama AM calculations.

Net job creation

Average percentage of growth in number of employees over one

year

Source: Moody's ESG, Groupama AM calculations.

Training hours

Average number of training hours per employee per year.

Source: Vigeo Eiris, Groupama AM calculations.

Human rights policy

Proportion of portfolio made up of companies that have implemented a human rights policy.

Source: Moody's ESG, Groupama AM calculations.

Independence of directors

Proportion of portfolio made up of companies in which independent directors form a majority on the Board of Directors or Supervisory Board.

Source: Moody's ESG, Groupama AM calculations.

Data source

© 2025 Morningstar. All rights reserved. The information, data, analysis and opinions contained herein (1) include proprietary information of Morningstar, (2) may not be copied or redistributed, (3) do not constitute investment advice offered by Morningstar, (4) are provided for information purposes only and, as such, do not constitute an offer to buy or sell any security, and (5) are not guaranteed to be correct, complete or accurate. Morningstar shall not be liable for any business decisions, damages or other losses caused by or related to such information, intelligence, analyses or opinions or their use.

Management constraints

The Fund may invest in issuers with a minimum long-term Investment Grade rating, and up to 20% in high-yield (speculative) or unrated issuers. The proportion of investments in fixed-income products will range from 0 to 110% of net assets. It may invest up to a maximum of 50% of its net assets in Additional Tier1 bonds or contingent convertible bonds (Coco Bonds). The fund may invest up to 50% of its net assets in preferred shares and up to 10% of its net assets in traditional equities. The Fund's equity exposure will not exceed 50% of its net assets.

Historical modifications of the benchmark (10 years)

31/05/2017 - 28/11/2024 Euribor 3 Mois capitalisé +3%

28/11/2024 - 10/12/2024 40% ICE BofA Contingent Capital Index (hedged to EUR) 60% ICE Euro Financial*

10/12/2024 40% ICE BofA Contingent Capital Index 60% ICE BofA Euro Financial



GROUPAMA EURO FINANCIAL DEBT NC

Subordinated bonds

Data as of

30/04/2025

Disclaimer

This document is intended for information purposes only.

Groupama Asset Management and its subsidiaries accept no liability for any alteration, deformation or falsification of this document.

Any unauthorized modification, use or distribution, in whole or in part, in any manner whatsoever, is prohibited.

Past performance is not a reliable indicator of future performance.

Before investing, investors should read the fund's prospectus or key investor information document (DICI). These and other periodic documents may be obtained free of charge on request from Groupama AM or at www.groupama-am.com.The information contained in this publication is based on sources we consider reliable, but we do not guarantee its accuracy, completeness, validity or timeliness.

This non-contractual document does not constitute a recommendation, a solicitation of an offer, or an offer to buy, sell or arbitrage, and should not be interpreted as such.

The sales teams of Groupama Asset Management and its subsidiaries are at your disposal to help you obtain a personalized recommendation.

In Switzerland, the representative is ACOLIN Fund Services AG, Leutschenbachstrasse 50, CH-8050 Zurich, and the paying agent is Banque Cantonale de Genève, quai de l'Ile 17, CH-1204 Geneva. The prospectus, basic information sheets resp. key investor information, regulations, annual and semi-annual reports can be obtained free of charge from the representative. Historical performance is not an indicator of current or future performance. Performance data do not take into account commissions, fees or redemptions.

